

COVID-19 Retail Protection and Improvement Guide







Contents

Intro	duction		2			
1	Scope		3			
2	Terms and definitions					
3	Defence – How to defend against the spread of COVID-19					
	3.1	Health advisories	6			
	3.2	Symptoms of COVID-19	6			
	3.3	Spread of COVID-19	6			
	3.4	Strategy to minimize spread	7			
	3.5	Communications	11			
	3.6	Additional strategies to minimise spread	12			
	3.7	Remote Ordering and Collection	16			
	3.8	Response to suspected cases	16			
	3.9	Contacts Logging	19			
	3.10	Personal protective equipment (PPE)	19			
	3.11	Adaptation	20			
	3.12	First Aid	20			
	3.13	Legionella	20			
	3.14	Heating, Ventilation Air Conditioning (HVAC)	20			
	Defen	ice – CHECKLIST	21			
4	Expos	ure – Management and reduction of detected on-site cases	23			
	4.1	Planning	23			
	4.2	Setting up teams	24			
	4.3	Business Impact Analysis and risk assessment	24			
	4.4	Attendance and absence management	26			
	4.5	Performance monitoring	27			
	4.6	Cleaning	27			
	4.7	Seasonal Experiences	28			
	Expos	ure – CHECKLIST	29			
5	Recov	ery – Recovery of processes and business functions after detection	30			
	5.1	General	30			
	5.2	Awareness	31			
	5.3	Selection of recovery strategies and solutions	31			
	Recov	ery – CHECKLIST	32			
6	Training and Consultancy Support Advice to Employers and Employees					
7						
8	Useful links					
Annex A: Visitor / Contractor COVID-19 Questionnaire						
Anne	x B: Risk	Assessment	38			
Anne	x C: Track	red Changes	40			





Introduction

This document is intended to consolidate practical guidance that is available at time of writing on how to manage business continuity of the retail sector during the COVID-19 pandemic. It addresses risks to both workers and the public. It draws from many already published documents which are acknowledged in Section 8.

This guide will assist businesses to implement the mandatory Work Safely Protocol for Employers and Workers which applies to all workplaces right across the economy. Specific sectors may need to introduce additional safeguards.

The Work Safely Protocol is a revision of the Return to Work Safely Protocol published in May 2020. The revised Protocol incorporates the current advice on the Public Health measures needed to reduce the spread of COVID-19 in the community and workplaces as issued by the National Public Health Emergency Team (NPHET), the Department of Health and Government.

The Protocol is a general document applicable to all sectors. It sets out the minimum measures required in every place of work to prevent the spread of COVID-19 and to facilitate the re-opening of workplaces following temporary closures and the ongoing safe operation of those workplace.

The revision of the Protocol was necessary to reflect the Government's Resilience and Recovery 2020-2021 Plan for Living with COVID-19, which was published in September.

This guide incorporates current advice about measures to reduce the spread of COVID-19 in the community issued by the National Public Health Emergency Team (NPHET). As the advice issued by NPHET continues to evolve, this document and the measures employers and workers need to address may also change. Therefore, it should be noted that the attached details are non-exhaustive and are also subject to change.



1. Scope

This document specifies requirements to implement, maintain and improve a retailer's ability to protect against, prepare for, respond to and recover from COVID-19 related disruptions when they arise.



This document covers identification and defence against COVID-19 by addressing:

- a. Business Continuity Risk identification and mitigation,
- b Management of the risks,
- c. Site recovery.

This document focuses on retail related activities but does not address every possible situation for all retail organizations. It is recognised that resourcing constraints may impact on a retailer's ability to implement these guidelines in full.





2. Terms and definitions



contact tracing

process of identifying persons who may have come into contact with an infected person ("contacts") and the subsequent collection of further information about these contacts.

coronavirus

broader name for the family of diseases that includes COVID-19, and its entry has been revised to show that relationship. A new example has been added to the entry for novel ("new")

COVID-19

new name for a new disease, coined as an abbreviated form of coronavirus disease 2019

close contact

person-to-person contact or spray of droplets during coughing and sneezing

contact log

person-to-person contact log of all site attending employees which will assist in contact tracing as and when positive cases arise

index case

first documented case of an infectious disease or genetically transmitted condition or mutation in a population, region, or family

isolation

separation of infected individuals and healthy individuals

restricted movement

separating well persons, who have been exposed to the infection, from other well persons during the incubation period of an illness

working from home

situation in which an employee works mainly from home and communicates with the company by electronic means





risk assessment

overall process of risk identification, risk analysis, and risk evaluation

restricted movement and self-isolation

avoidance of contact with other individuals for a period of time during the outbreak of a contagious disease usually by remaining in one's home/room and limiting contact with family members

physical distancing (social distancing)

practice of implementing measures to maintain safe distances for preventing the spread of disease

treatment

medical treatment for COVID-19 symptoms and/or related complications





3. Defence – How to defend against the spread of COVID-19



3.1 Health advisories

Organizations should refer to the latest public health advisories issued by HSE, Gov.ie and other government agencies as the situation evolves. See section 8 for agency information.

3.2 Symptoms of COVID-19

It can take up to 14 days for symptoms of coronavirus (COVID-19) to appear. They can be similar to the symptoms of cold and flu. Common symptoms of coronavirus include:

- a fever (high temperature 38 degrees Celsius or above)
- a cough this can be any kind of cough, not just dry
- shortness of breath or breathing difficulties
- loss or change to your sense of smell or taste this means you've noticed you cannot smell
 or taste anything, or things smell or taste different to normal

Generally, these infections can cause more severe symptoms in people with weakened immune systems, older people, and those with long-term conditions like diabetes, cancer and chronic lung disease.

3.3 Spread of COVID-19

Coronavirus (COVID-19) is spread in sneeze or cough droplets. You could get the virus if you:

- come into close contact with someone who has the virus and is coughing or sneezing
- touch surfaces that someone who has the virus has coughed or sneezed on and bring your unwashed hands to your face (eyes, nose or mouth)

Employees are advised to follow public health advice and guidance including ensuring good hygiene practices, such as frequent hand washing and respiratory etiquette, and physical distancing to protect themselves and their work colleagues against infection and should seek professional healthcare advice if unwell. Employees should avoid making contact with their face and in particular their eyes, nose and mouth. Where necessary, workers should wash their hands immediately before touching their face.

Employees who have symptoms of acute respiratory illness are recommended to stay home if they are well enough to do so or contact the health service or their GP if they are acutely unwell. They should not come to work and should self-isolate for 14 days from symptom onset, the last five days of which should be fever free.



Common household disinfectants will kill the virus on surfaces. Clean the surface first and then use a disinfectant. Coronavirus can survive for:

- up to 72 hours on plastic and stainless steel
- less than 4 hours on copper
- less than 24 hours on cardboard

NOTE: Downloading and using the HSE COVID-19 tracker app is also an important measure that can be adopted. Employers should provide advice on the tracker and encourage workers to download. Workers should download as it can be used for contact tracing in and out of the workplace.

3.4 Strategy to minimize spread

This section deals with strategies for minimising the spread of COVID-19. **NOTE:** As of December 1st 2020, it is recommended that face coverings are used in crowded workplaces.

3.4.1 Competence and training requirements

The organization should have a process for identifying and delivering the COVID-19 training requirements. The organization should:

- a. ensure that the necessary person(s) receive appropriate COVID-19 training to implement the requirements of this document.
- b. determine the necessary COVID-19 competence and training of person(s) doing work under its control;
- c. where applicable, take actions to acquire the necessary competence, and evaluate the effectiveness of the actions taken;
- d. retain appropriate documented information as evidence of competence.

NOTE: Applicable actions can include, for example, the provision of training to, the mentoring of, or the reassignment of currently employed persons; or the hiring or contracting of competent persons.

The organization should require contractors working on its behalf to demonstrate that person(s) doing work under its control have the requisite competence and training for COVID-19.

Provide information to employees on the following:

- Signs and symptoms of COVID-19. See section 3.2.
- How COVID-19 is spread. See section 3.3.
- Physical distancing in workplaces see section 3.4.4.4
- Cleaning routines and hygiene controls (including respiratory hygiene, cough etiquette, handwashing.
- Use of Personal Protection Equipment (PPE) and medical equipment (e.g. thermometers, disposable gloves, face coverings, and disinfectants) as relevant and in accordance with public health
- What to do if an employee or a member of the public becomes unwell and believe they have been exposed to COVID-19. See section 3.8.1.
- When individuals in the workplace have had contact with a confirmed case of COVID-19.
- Cleaning offices and public spaces where there are suspected or confirmed cases of COVID-19.
- Rubbish disposal, including tissues.
- Travel Restrictions. (See section 4.3.3).
- Restricted movement Advice.
- Familiarising key staff with the COVID-19 business continuity plan. (See section 4.1).
- Cross-training workers and establish covering arrangements to minimise disruptions.





3.4.2 Return to Work

Establish and issue a pre-return to work form for workers to complete at least 3 days in advance of the return to work. This form should seek confirmation that the worker, to the best of their knowledge, has no symptoms of COVID-19 and also confirm that the worker is not self-isolating or awaiting the results of a COVID-19 test.

Include the following questions on the form: If a worker answers Yes to any of them, they are strongly advised to follow the medical advice they receive or seek medical advice before returning to work:

- Do you have symptoms of cough, fever, high temperature, sore throat, runny nose, breathlessness or flu like symptoms now or in the past 14 days? Yes/No,
- Have you been diagnosed with confirmed or suspected COVID-19 infection in the last 14 days? Yes/No,
- Are you a close contact of a person who is a confirmed or suspected case of COVID-19 in the past 14 days (i.e. less than 2m for more than 15 minutes accumulative in 1 day)? Yes/No,
- Have you been advised by a doctor to self-isolate at this time? Yes/No,
- Have you been advised by a doctor to cocoon at this time? Yes/No.

Provide an induction training for all workers. This training should at a minimum include:

- the signs and symproms of Covid-19;
- how Covid-19 spreads;
- the importance of not going to work if displaying sighns or symptoms of Covid-19 or feeling inwell;
- what a worker should do if they develop symptoms of COVID-19;
- details of how the workplace is organised to address the risk from COVID-19;
- an outline of the COVID-19 response plan;
- identification of points of contact from the employer and the workers;
- use of face coverings/masks, Personal Protection Equipment (PPE);
- any other sector specific advice that is relevant.

Arrange for the putting in place of the necessary controls identified in the risk assessment to prevent the spread of COVID-19 in the workplace.

Implement temperature testing in line with Public Health advice.

To assist with the return to work, employers can find templates and checklists at:

https://www.hsa.ie/eng/topics/covid-19/return_to_work_safely_templates_and_checklists/return_to_work_safely_templates_and_checklists.html

3.4.3 Visitors/customers

Visitors and customers should be advised to stay home if they are feeling symptomatic and follow HSE guidelines on self-isolation.

3.4.4 Hygiene and contact reduction

3.4.4.1 Employee hygiene practices

Employee hygiene practices are important to prevent the spread of COVID-19. Employers should erect appropriate signage on their premises and communicate the HSE recommendations to prevent the virus spreading. The HSE have created posters which employers can use and are available at: https://www.hse.ie/eng/services/news/newsfeatures/covid19-updates/partner-resources/

3.4.4.2 Hand washing

Wash hands regularly with soap and water or with hand sanitiser (alcohol (minimum of 60%) and or nonalcohol based) for at least 20 seconds and in particular:



- after coughing and sneezing,
- before and after eating,
- before and after preparing food,
- before and after removing their face covering,
- if in contact with someone who is displaying any COVID-19 symptoms,
- before and after being on public transport,
- before and after being in a crowd,
- when arriving and leaving the workplace/other sites,
- when entering and exiting vehicles,
- before having a cigarette or vaping,
- when hands are dirty. If visibly dirty, wash hands with soap and water, and
- after toilet use

NOTE See HSE recommendations for hand washing: https://www2.hse.ie/wellbeing/how-to-wash-your-hands.html

3.4.4.3 Mouth covering

When coughing and sneezing, you should cover your mouth and nose with your bent elbow or tissue. Put used tissues into a closed bin and wash your hands.

3.4.4.4 Physical distancing

Introduction of physical distancing measures should be implemented across all spaces within retail business types, including entrance of store, points of sale, shop floor, warehouse, delivery area etc. Each space should achieve the following:

- keeping a distance of 2 metres (6.5 feet) between individuals or per current government guidelines;
- in settings where 2 metre worker separation (or per current government guidelines) cannot be ensured by organisational means, alternative protective measures should be put in place, for example:
 - Maintain a distance of at least 1 metre or as much distance as is reasonably practicable.
 - Minimise any direct worker contact and provide hand washing facilities, and other hand hygiene aids, such as hand sanitisers, wipes etc. that are readily accessible so workers can perform hand hygiene as soon as the work task is complete.
 - Install physical barriers, such as clear plastic sneeze guards between workers.
 - Provide PPE as appropriate (see section below).
- Provide face coverings in line with public health advice
- customer facing roles must adhere to physical distancing protocols (see above) when assisting customers
- avoid making close contact with people (i.e. do not shake hands);
- reducing time spent in close proximity with others;
- workplace signage. See <u>https://www.gov.ie/en/collection/02cd5c-covid-19-information-resources/#logo-guidelines</u>
- staggering times for collections/appointments/deliveries;
- reducing office density and/or split shift arrangements;
- Facilitate home working if possible. Guidance on Working from Home is available from the HSA. The Resilience and Recovery 2020-2021: Plan for Living with COVID-19 sets out when only essential workers or other designated workers should go to work.
- the use of common routes, e.g. stairs, doors, elevators, must be adjusted to ensure that physical distancing can be maintained between workers;





- restricting/staggering the use of canteen facilities;
- moving canteen tables/chairs and restricting the number of staff per table;
- use of technology for video/virtual meetings for office support staff;
- limiting the number of meetings including length and proximity of gatherings between employees/others;
- shift handover arrangements should be altered to ensure the appropriate routines are followed for physical distancing (maintaining 2 metre distance).
- Delete/alter shift patterns to reduce worker numbers;
- isolating individual buildings (e.g. minimise or, if possible, eliminate travel between warehouse/store and retail floor area).

3.4.4.5 Restriction of visitors

A restriction on visitors on business to the retail store should be put in place, i.e. suppliers, contractors, sales people, etc. However, where business critical visitors are required to attend the site, a controlled access process should be in place including adherence to sanitisation processes and full personal contact details (e.g. telephone number, last place visited should be collected to assist with contact tracing). See Annex A for Visitor/ Contractor COVID-19 Questionaire template.

3.4.5 Restructuring and splitting teams/shifts

The following should be implemented where it is practicable to do so:

- revision of staffing rosters and splitting of teams to ensure separation of personnel in order to limit joint exposure and protecting the business function;
- cross-train, and identify alternative sources of labour to facilitate a full complement of the required skills needed on each team/shift;
- avoid switching of employees from one shift to another;
- implement an 'air gap' or delayed shift changeover to accommodate a full cleaning/disinfection of all shared equipment, and reduce unnecessary interactions between different shift personnel;
- minimise the sharing of equipment and/or tools; and
- identify and suspend all non-essential operations which do not directly impact business functionality.

3.4.6 Zoning

Work areas can be divided into zones with personnel allocated to work within each zone. Zones could be identified by colour, number, section, etc. Movement between zones should be minimised and controlled at all times. Zoning can be used for retail settings, warehouses and distribution centres. The following zoning template could be used.

Shift No.		Date:	
Staff Member Name	Allocated Zone	Zones Visited	Time of Visit





3.4.7 Cleaning

Cleaning of all general work areas and frequently touched objects and surfaces should be conducted at regular intervals using a detergent. Disinfectant is required in bathrooms / toilets and when a known suspected case of COVID-19 has been in an area. Standard household disinfectants are suitable. Further information on cleaning in non-healthcare settings is available from the ECDC at:

https://www.ecdc.europa.eu/sites/default/files/documents/Environmental-persistence-of-SARS_CoV_2-virus-Options-forcleaning2020-03-26_0.pdf

Examples of surface that require routine cleaning include:

- Trolleys
- Baskets
- Entrance door handles where doors are not automatic
- Self service scanner
- Card Reader Pin Pads
- Customer facing counter tops, i.e. butcher counter, deli, etc
- Handles on refrigeration units, i.e. ice cream freezer
- Weighing Scales
- Manual Handling Equipment, i.e. forklifts, pallet trucks, etc
- Communication equipment i.e. headsets, barcode readers, mobile scanners, printers.
- Lifts/Escalators
- Staff and customer toilets.

A visible cleaning routine can instil staff and visitor confidence. For further cleaning information refer to Section 4.6.

3.5 Communications

3.5.1 Appoint a COVID-19 co-ordinator and a Lead Worker Representative

The COVID-19 co-ordinator is the lead person from the employer side who is responsible for the planning and co-ordinating of COVID-19 activities. The Lead Worker Representative is an employee whose role is to work with the employer to assist in the implementation of the measures identified in the Work Safely Protocol. The number of representatives appointed will ideally be proportionate to the number of workers. It is important that employers have a robust communication strategy in place to prevent rumour and misinformation and to:

- provide up-to-date reliable information to employees;
- provide up-to-date reliable information to suppliers and customers;





- clarify the company's procedures and policies;
- ensure central visibility regarding resourcing and operational needs;
- provide up-to-date signage in appropriate locations.

This can involve cross functional team comprising key areas of a business or be a single appointment depending on the complexity of the organization.

3.5.2 Communicating with suppliers, customers and other stakeholders

- Identify essential suppliers and service providers and discuss continuity issues with them such as understanding their business continuity plans, see section 4.1.
- Identify essential customers and ensure that plans are in place to meet customer needs.
- Develop a plan on how and when to activate alternative suppliers and/or alternative delivery means to customers.
- Identify stakeholders in your local network and share best practice concerning defence against COVID-19.

3.5.3 Communicating with employees

Identifying the communications co-ordinator to disseminate your communications plan in line with business needs and the business continuity plan. Employers should ensure all managers and staff are familiar with company policies and relevant legislation including:

- absence;
- sick leave;
- lay-off and short time;
- force majeure;
- Employment Equality Acts 1998 to 2015;
- Payment of Wages Act 1991;
- Organisation of Working Time Act 1997 (breaks, etc).

Managers must be prepared to deal with these issues as they arise, and employees need to be clear about what is required.

The appointment of a communications co-ordinator will centralise the information and manage the resulting impact. This ensures that the retailer is aware of absences across the business, other operational issues and any problems with suppliers or other related issues, in real time. This will facilitate making informed decisions on the allocation of resources.

The Department of Business, Enterprise and Innovation have created a Business Continuity Planning Checklist which can be found here: <u>https://dbei.gov.ie/en/Publications/Business-Continuity-Planning-A-checklist-of-</u>Preparatory-Actions-in-Responding-to-the-COVID-19-Outbreak.html

3.6 Additional strategies to minimise spread

3.6.1 Strategy to minimise spread – Outside a retail premises

The same physical distancing principles should apply to outside the entrance of a retail store. This can be achieved in a number of ways and include but is not limited to:

- The implementation of a queue management system with correct distance markings;
- Ensure that queues maintain the recommended physical distance from any other queues in the immediate/surrounding area;



- Signage should be placed outside the store regarding numbers allowed in/policy with children entering/acceptable behavior towards staff, etc;
- Signage on public responsibility of personal sanitizing and physical distancing;
- The provision of hand sanitiser at entrance for customers with regular monitoring to ensure adequate amounts are available throughout the day;
- The provision of disinfectant at/outside entrance for cleaning trolleys/baskets before use and door handles on non-automatic doors;

3.6.1.1 Control of numbers into a retail store

Measures should be put in place to reduce the number of customers coming into the store. These can include:

- Special access times for OAP and people with disabilities
- Limit numbers accessing the premises to comply with HSE guidelines with continuous monitoring in place
- Limited access for children
- Introduction/Promotion of remote ordering and collection services and prioritise delivery services to customers who are vulnerable or in isolation. See section 3.7.

3.6.2 Strategy to minimise spread – Inside a retail premises

Additional measures to minimise the spread of COVID-19 inside a retail premises can include:

- 1 trolley per customer;
- ceasing all self-service activities;
- cover/bag food that cannot be washed, e.g. bread;
- setting up screens/barriers at checkouts/desks/food counters where possible;
- encouraging use of card payment methods including contactless payment;
- customers and visitors entering the retail building are required to wear face coverings with appropriate signage to communicate this to customers, in accordance with public health advice;
- introduction of lane monitors to monitor and remind customers to maintain physical distancing;
- floor markings to highlight physical distancing requirement i.e. check-out areas, shop floor, butcher counter, deli, etc;
- reduce customer numbers instore when shelf restocking is taking place or restrict customer access to aisles/areas when restocking is taking place;
- regular public address announcements reminding customers to maintain physical distancing and nontouching of products where it is not required;
- In-store communications via video screens reminding shoppers to adhere to physical distancing;
- removing tables/chairs from the staff canteen and restricting the number of staff per table;
- staggering the times staff may use the canteen facilities;
- cleaning facilities should be provided in staff canteen along with regular waste disposal.
- closing changing room facilities
- limiting customer handling of stock for example, through different display methods, new signage or rotation of high-touch stock
- storing items that have been returned or handled extensively in a separate room for 72 hours before displaying them on the shop floor





3.6.3 Strategy to minimise spread – Warehouse [Distribution Centres]

This section provides guidance, so all reasonable steps are taken to protect employees and ensure that warehouses remain open and functioning throughout the COVID-19 crisis.

3.6.3.1 Key points to minimise spread

- Restrict all visitors to distribution warehouses to 'business critical' only.
- Controlled access process for business-critical visitors incorporating:
 - Adherence to sanitisation processes
 - Declaration of any travel from overseas in the previous 14 days. See section 3.8.1.
 - Declaration of any contact with known or suspected cases
 - Declaration of any symptoms of respiratory illness such as fever and or cough

Supplier drivers should be given guidance on specific procedures and where possible to use separate facilities (e.g. portacabins and portaloos) and should be kept separate from the warehouse itself.

Management should contact suppliers and hauliers and request that they are not sending drivers who have travelled from affected areas to your sites.

Provision of sanitation kits to warehouse drivers to enable them to regularly clean their vehicles including forklifts – the kit will include gloves, wipes, sanitiser and instructions.

Where possible it is recommended to have one designated driver per vehicle.

3.6.3.2 Vehicle cleaning

It is recommended to take the following steps after each delivery; this is a brief but comprehensive sanitisation completable in a few minutes. In order for this to be successful plan in advance and bring wipes and waste bags on each delivery.

Remove gloves after delivery, clean hands and put on clean gloves.

Focus on key contact points – steering wheel, hand brake, indicator/wiper stalks, gear shift, window controls, fuel cap, vehicle and communications radio controls, door handled including external.

Decontaminate any shared equipment e.g. pens, phones etc.

Use a separate wipe for each individual item, do not cross contaminate, change wipe sooner if visible soiling present. Double bag wipes in a waste bag, store in the vehicle until able to dispose of at next available location with suitable waste disposal facilities.

See following picture that highlights internal surfaces that should be cleaned.





3.6.3.3 Entering a warehouse

At the entrances to the warehouse provide cleaning materials (i.e. hand sanitiser, wipes, etc) for Mechanical Handling Equipment and communication equipment, i.e. headsets, phones, etc, with an instruction for people to clean the equipment before and after use.

- Where possible to provide individual mobile instruments for each person e.g. scanner, headset etc
- Commonly used machines should be wiped cleaned after each use e.g. driver card download device (tacograph), clock in machines, door coded entry

Regular checks should be taken by the warehouse supervisor or COVID-19 team to ensure that critical actions are in place and being implemented consistently.

Ongoing communication through briefings and posters with consistent and simple messages on personal responsibility, this could be part of daily shift start up meetings.

3.6.3.4 Delivery by warehouse drivers to retail outlets

- Clean (wash and/or sanitise) hands before and after each delivery transaction
- Transport vehicles and containers must be kept clean and in good condition and be easy to clean and/or disinfect
- There should be staggered delivery times so that not all suppliers arrive at the same time
- Recommend that where possible the driver should stay in his cab until loading or unloading has taken place
- Follow HSA guidance on physical distancing when picking up deliveries and passing deliveries to customers
- Request instruction from the retailer as to their COVID-19 guidelines for delivery and drivers
- Driver should be familiar with the system to confirm delivery taking name, scanning barcodes etc
- Use wipes to sanitize pens or mobile scanners after delivery
- Clean the vehicle by following instructions in section 3.6.3.2
- Driver should use gloves when refuelling





3.7 Remote Ordering and Collection

Introduction and promotion of delivery and collection services using the internet, mobile applications or phone.

3.7.1 Online Retailing

Retailers can continue to fulfil online orders, but this can only be done on the basis where they are confident in their ability to comply with the relevant public health guidelines and can adhere to the following:

- 1. The administration/processing activities associated with online orders and fulfilment must be carried out while working from home (i.e. working from home and not office based);
- 2. The employer must only have a minimum level of staff on site (e.g. in warehouse) for fulfilment;
- 3. The requirements in relation to physical distancing must be rigorously adhered to in the carrying out of the fulfilment and delivery activities

3.7.2 Click/Call and Collect

• Retailers can continue to fulfil orders using click/call and collect services in compliance with government guidelines (i.e. online or phone orders).

For click/call and collect, allocate specific times for scheduled collection appointments while minimise physical interaction between staff and customers as much as is practicable. Effective queue management must be put in place to ensure compliance with physical distancing requirements when customer collections are taking place.

NOTE: As part of the government's Covid-19 restrictions, click/call and collect services for non-essential retail are temporarily suspended from the 6th January 2021 until further notice.

3.8 Response to suspected cases

3.8.1 Response Plan

Employers should put in place a process to identify workers with symptoms of COVID-19 before the start of each shift and remind employees of the need to report to managers immediately if any such symptoms develop during the shift.

There should be a defined response structure that identifies team(s) responsible for responding to a suspected case. At a minimum, a COVID-19 manager should be appointed.

When responding to a suspect case, there are number of actions that may need to be considered. These should be included in the response plan. The appointment of incident response personnel for stabilization, continuity and recovery activities are recommended.

A designated isolation area should be predetermined as part of the response plan. The designated area and the route to the designated area should be easily accessible and as far as is reasonable and practicable should be accessible by people with disabilities. The designated area should have the ability to isolate the person behind a closed door and be suitable to facilitate the following:

- Ventilation, i.e. via a window
- Hygiene practice by providing:
 - tissues,
 - hand sanitiser, disinfectant
 - gloves, masks
 - waste bags

Where a closed door area is not possible, the employer must provide for an area away from other workers.



3.8.2 Response Actions

If someone becomes unwell with COVID-19 symptoms (see HSE guidance for symptoms) they should be accompanied to a designated isolation area via the isolation route, keeping at least 2 metres away from the symptomatic person and also making sure that others maintain a distance of at least 2 metres from the symptomatic person at all times. The unwell individual should be provided with a face mask, if available, to be worn if in a room with other people or while exiting the premises.

An initial assessment should be made on whether the unwell individual can immediately be directed to go home, call their doctor and continue self-isolation at home.

Where that is not possible, the unwell individual should remain in the isolation area and call their doctor, outlining their current symptoms. They should avoid touching people, surfaces and objects. Advice should be given to the unwell individual to cover their mouth and nose with the disposable tissue provided when they cough or sneeze and put the tissue in the waste bag provided.

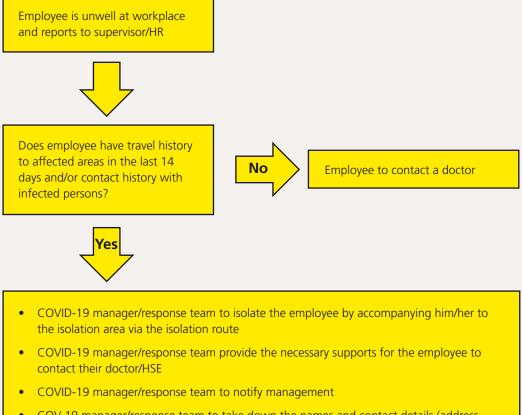
The incident response personel should notify the retail management and arrange transport home or hospital for medical assessment. Public transport of any kind should not be used.

The retail management should carry out an assessment of the incident, which will form part of determining follow-up actions and recovery. Advice on the management of staff and workplace will be based on this assessment.

The HSE will also be in contact with the case directly to advise on isolation and identifying other contacts and will be in touch with any contacts of the case to provide them with appropriate advice.



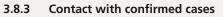




• COV-19 manager/response team to take down the names and contact details (address, mobile number) of all people working in the same area as the unwell person, or who have come into close contact with the unwell person

Immediate action following a suspected case should include closure of the isolation area until appropriately cleaned. See section 4.6.





If a confirmed case is identified in your workplace, staff who have had close contact as assessed by Public Health, should be asked to stay at home for 14 days from the last time they had contact with the confirmed case and follow the restricted movements guidance on the <u>HSE website</u>.

All affected staff should be actively followed up by the COVID-19 manager/response team.

If the person develops new symptoms or their existing symptoms worsen within their 14-day observation period they should call their doctor for reassessment.

The above eventualities should be recorded by the COVID-19 manager/response team.

Personnel who have been in close contact with a confirmed case include:

- any individual who has had greater than 15 minutes face-to-face (<2 meters distance) contact with a confirmed case, accumulative in 1 day, in any setting,
- for those contacts who have shared a space with a confirmed case for >2 hours, a risk assessment will be undertaken by Public Health taking into consideration the size of the room, ventilation and the distance from the case. This may include office and school settings and any sort of large conveyance.

Personnel who have been in casual contact with a confirmed case includes:

• any individual who has shared a closed space with a confirmed case for less than two hours.

Any individual who has shared a closed space with a confirmed case for longer than two hours, but following risk assessment, does not meet the definition of a close contact.

3.9 Contacts Logging

All organizations, and where possible individuals, should keep a contact log to facilitate HSE contact tracing in the event of a COVID-19 case in the workplace. This may be through the use of sign in sheets, clocking systems, visitor logbooks, delivery personnel details, third party service provider visitor information. This information should be stored securely, maintained centrally and readily available upon request. Such information may be requested by the authorities to assist with contact tracing. See section 3.4.6 for example of template to log staff movements and locations.

3.10 Personal protective equipment (PPE)

Details on the correct use of suitable PPE for the management of suspected or confirmed Covid-19 can be found on the Health Protection Surveillance Centre (HPSC) website at;

https://www.hpsc.ie/a-z/respiratory/coronavirus/novelcoronavirus/guidance/ infectionpreventionandcontrolguidance/

Employees should be informed on the appropriate use of PPE, including appropriate removal of disposable gloves. Employees should be reminded not to touch their faces when wearing gloves.

Gloves are generally not required for infection prevention and control purposes outside the healthcare setting. If gloves are used, they must not be considered a substitute for hand hygiene and hands must be cleaned whenever gloves are removed.





3.11 Adaptation

There may be a need for the retailer to prepare for circumstances under which a reduction or scaling back in operations is required. This may also include changes to the products, services, or interactions with customers to allow the business to remain operational.

3.12 First Aid

In the event that first aid is required in the workplace it may not be possible to maintain a distance of 2 metres. Workers with a specific role in acting as first responders should be provided with updated training on infection prevention and control principles including performance of hand hygiene and appropriate use of PPE when delivering first aid.

See the following guidance for CPR is a COVID-19 situation:

https://www.hse.ie/eng/services/news/media/pressrel/covid-19-hse-advice-on-performing-cpr-cardiopulmonary-resuscitation-cpr-in-the-community.html

3.13 Legionella

For some places of work such as hotels, leisure facilities, offices, dental clinics and hairdressers, the employer needs to put in place control measures to avoid the potential for Legionnaires' disease before they reopen. Further advice on the prevention of Legionnaires' disease after the COVID-19 pandemic is available at: https://www.hsa.ie/eng/topics/biological_agents/specific_biological_agents_infections/legionellosis/covid-19_ legionella_information_note.pdf

https://www.water.ie/for-business/covid-19-reopening-busine/IW-CUST-GL-01.pdf

3.14 Heating, Ventilation Air Conditioning (HVAC)

Ventilation refers to the movement of outdoor air into a building, and the circulation of that air within the building or room. This can be achieved through natural means (e.g. opening a window) or mechanical means (e.g. a central heating, ventilation and air conditioning).

Natural ventilation through the introduction of fresh air into the workplace e.g. opening doors and windows. Cross-ventilation is a good option for window ventilation as it facilitates the quick exchange of room air for fresh air through widely opened windows opposite to each other where possible. Propping open internal doors may increase air movement and ventilation rate. (Note: fire doors should not be propped open unless fitted with approved automatic closers so that they function as fire doors in the event of an alarm or fire).

Mechanical ventilation through the use of HVAC (Heating, Ventilation and Air Conditioning) systems. These provide comfortable environmental conditions (temperature and humidity) and clean air in indoor settings such as buildings and vehicles. Switching off air conditioning is not required to manage the risk of COVID-19. However, as many air conditioning units just heat, cool and recirculate the air, it is important to check ventilation systems to ensure that there is an adequate supply of fresh air (from a clean source) and that recirculation of untreated air is avoided. Where workplaces have Local Exhaust Ventilation, the make-up air should ideally come from outdoor air rather than from adjacent rooms.



Defence – CHECKLIST

Awareness and information

Keep up to date with Public health advisory notices

Comply with any public health guidelines and orders

Appropriate signage

Provide necessary training

Complete the return to work form at least 3 days in advance of returning to work

Minimise spread

Hand washing – adequate supply of soap and disposable towels for staff and customers

Hand sanitizers available at suitable locations e.g. entrances/exits & customer contact areas

Implement cleaning program

Implement physical distancing measures throughout the building e.g. rearrangement of workflows/ patterns to reduce infection risk

Working from home where possible

Restructure teams/shifts, reduce numbers and exposure

Limit canteen numbers/restrict operation

Limit/restrict business visitors

Use of appropriate PPE as necessary

Records - employees to keep contact logs to facilitate tracing in the event of an infection

Temperature testing in line with Public Health Advice

Communications

Keep all employees informed of changes to practices

Appoint a COVID co-ordinator and a Lead Worker Representative

Provide regular updates on changes to practices, policies and procedures

Keep up to date on issues/resources required for continued operation





Defence – CHECKLIST

Employees available and suitable for continued work

Regular Contact with those in self-isolation

Regular contact with remote workers

What to do when a suspect case occurs?

Appoint dedicated resource to manage prevention measures e.g. COVID 19 Manager

Setup a designated isolation area for suspected cases

Segregate suspected cases from others – separate area where possible, advised on steps to minimise contamination e.g. minimise surface contact, disposal of tissues etc

Segregation of disposable tissues/towels used by suspected case

Call the General Practitioner of the person

Follow advice regarding self-isolation and other prevention measures e.g. sending to hospital/home

Keep log/record of close contacts of person

Cleaning of area where suspected case operated and isolation area

Assessment of incident and follow-up actions necessary

Provide information to HSE on request

Follow up with close contacts of suspected case and carry out necessary risk assessment for possible contamination

Review contact logs to identify possible contamination risks.

Use of Personal Protective Equipment

Supply suitable PPE as necessary when physical distancing measures are not suitable/appropriate

Cleaning staff to be provided with disposable gloves and gowns

Change PPE regularly to reduce risk of exposure to COVID 19

All PPE should be carefully removed and disposed of to minimise risk of contamination.

Breaches in PPE equipment to be reported





4. Exposure – Management and reduction of detected on-site cases

This section covers the steps to be taken by a retailer where a suspected or confirmed case is identified. See section 6 for further details on the availability of funding for consultants to assist companies with their planning.



4.1 Planning

Where a retailer already has a business continuity planning process, consider addressing COVID-19 within that process.

Where a business continuity planning process is not in place, organization should plan and implement a COVID-19 business continuity plan to minimise disruption to operations and ensure that business remains viable during the virus outbreak.

Organizations should use the national resources, posters and guidance that are available and updated on a regular basis to reflect the rapidly emerging situation.

The COVID-19 plan and procedures should:

- a. be specific regarding the immediate steps that are to be taken during a disruption;
- b. be flexible to respond to the changing internal and external conditions of a disruption;
- c. focus on the impact of incidents that potentially lead to disruption;
- d. be effective in minimizing the impact through the implementation of appropriate solutions;
- e. assign roles and responsibilities for tasks within them.

For guidance on planning preparations, see Exposure checklist at the end of section 4.





4.2 Setting up teams

The organization shall implement and maintain a structure, identifying one or more teams responsible for responding to disruptions.

The roles and responsibilities of each team and the relationships between the teams shall be clearly stated.

Collectively, the teams should be competent to:

- a. assess the nature and extent of a disruption and its potential impact;
- b. assess the impact against pre-defined thresholds that justify initiation of a formal response;
- c. activate an appropriate business continuity response;
- d. plan actions that need to be undertaken;
- e. establish priorities;
- f. monitor the effects of the disruption and the organization's response;
- g. activate the business continuity solutions;
- h. with relevant interested parties, authorities and the media.

For each team there shall be:

- 1. identified personnel and their alternates with the necessary responsibility, authority and competence to perform their designated role;
- 2. documented procedures to guide their actions including those for the activation, operation, coordination and communication of the response.

4.3 Business Impact Analysis and risk assessment

4.3.1 Considerations for the Business Continuity Plan

Business Impact analysis and risk assessment is a key element in any business continuity plan, as well as in the management of COVID-19.

- Business analysis enables the retail store to assess the impact one or more COVID-19 cases would have on the supply of its products and services. This enables the retailer to prioritize the resumption of activities. See DBEI Business Continuity Planning for more details: <u>https://dbei.gov.ie/en/Publications/Business-</u> <u>Continuity-Planning-A-checklist-of-Preparatory-Actions-in-Responding-to-the-COVID-19-Outbreak.html</u>
- b. A risk assessment enables the retailer to assess the risks of prioritized activities being disrupted so that it can take appropriate action to address these risks.

Understanding the risks of disruption to these prioritized activities enables the retailer to manage them.

The outcome of business impact analysis and risk assessment enables the organization to determine appropriate parameters for its business continuity strategies and solutions.

It is for the retailer's top management to determine the thresholds of impact that are unacceptable to the store, warehouse employees and public, i.e. number of confirmed cases as a proportion of the total number of employees and how it will impact the business continuity of the retailer.

Ongoing government advice and directives should be closely monitored, which will ultimately have an impact on the retailer's continuity plan.

In the event of one or more cases, HSE advice should also be taken when deciding what actions should be taken.

See Annex B for more general information on risk assessments.





4.3.2 Risk assessment in the event of one or more cases

An after-action review (AAR) of the response to a confirmed case should be carried out with the aim to improve preparedness, response and recovery capacities and capabilities through a continuous quality improvement cycle, in order to lessen the impact of future incidents.

The HSE have developed a guidance document on after-action review, which can be applied in the review of a response of a confirmed case. See section 7 for useful links to AAR.

The conclusions and output from the incident review should feed into the retailer's decision-making process relating to the recovery of the business following one or more confirmed cases, see section 5.

To aid this decision making, a threshold of the number of confirmed cases in the workplace, along with proportionate action to be taken, e.g. segregation of workers/zones, alternative site and ultimately closure of the business, should be established as part of the Business Continuity/COVID-19 Plan.

4.3.3 Human resource management

The following actions should be taken:

- a. Appoint a crisis management co-ordinator to ensure that employees are familiar with the COVID-19 requirements and comply with them during this period. A deputy may also be appointed.
- b. Develop a plan for the continuity of leadership in the event of absence of key decision makers and executives.
- c. Consider flexible work arrangements for employees, including working from home. Review employee management policies such as absenteeism, sick leave, overseas travel, workplace closure and recall of non-critical employees and their families from affected countries.
- d. Develop a risk assessment document for each employee to complete. Obtain a health and travel declaration from employees.
- e. Defer all non-essential travel. Management should identify what is essential travel.
 - Employers should routinely check the HSE website for the latest updates on the coronavirus situation so that an informed decision can be made on whether to proceed with business travel plans.
 - If business travel is unavoidable and alternative options such as teleconferencing and videoconferencing are not possible, employers should arrange for their employees to consult a doctor for travel health advice prior to travel.
 - For employees whose work is performed in affected countries or regions, employers should ensure that employees are adequately protected or monitored in accordance with HSE guidelines.
 - Requirement to report any foreign travel either on authorised leave or on personal time off to managers prior to returning to work
- f. Employees presenting symptoms of COVID-19 shall be instructed to self-isolate for 14 days and contact a GP for further health advice.
- g. All suspected and confirmed cases must be treated confidentially and sensitively.
- h. During self-isolation, consider flexible work arrangements, such as working from home.
- i. Where flexible working arrangements are not possible, employers should refer employees to the government support agencies. See section 7 for more details.
- j. Employees returning to work following self-isolation require health clearance/should be monitored closely for 14 days, with the last 5 days fever free.





- k. Exercise readiness to implement public health response measures, e.g. contact tracing and physical distancing, as advised by the HSE. Particular consideration should be given to customer facing staff, including duration of contact during customer transactions and appropriate mitigation measures.
- I. Review health insurance policies for workers

NOTE: From 9th November, Ireland is implementing the new EU "traffic lights" approach to travel, which applies to countries in the EU/EEA (+UK). The advice for travel to these countries remains "exercise a high degree of caution." The general advice for any other overseas travel remains "avoid non-essential travel" or some cases, "do not travel." Travel within the island of Ireland can continue as normal, subject to domestic public health restrictions on gov.ie. Workers who have travelled abroad – only in certain defined circumstances – may be able to return to work after their arrival back in Ireland. Details on the defined circumstances are available at gov.ie.

4.3.4 Report issues to your employer

If an employee develops symptoms or they have come in contact with an infected case, they need to inform their employer and provide any contact log information. They should immediately follow the self-isolation recommendations. All information provided by the employee must be treated confidentially.

4.3.5 Awareness

The organization should ensure that all persons working under its control (e.g. staff, contractors, suppliers) are aware of the COVID-19 plan.

Persons doing work under the organization's control shall be aware of:

- a. their contribution to the effectiveness of the COVID-19 plan;
- b. the implications of not conforming with the COVID-19 plan and requirements;
- c. their own role and responsibilities before, during and after disruptions.

4.4 Attendance and absence management

It is important to review, communicate and formally implement the absence and sick leave policies in place in the retailer. In advance of any potential increase in absence, it is essential that all employees are fully familiar with policy requirements, particularly around what constitutes acceptable reasons for absence, the notification and certification requirements and the social welfare procedures.

It is important that employers follow through with their policies and are consistent. The first absence in an unusual situation such as the potential exposure to COVID-19, may initially be dealt with on an ad hoc basis which may set an undesirable or unsustainable precedent should absence levels suddenly escalate.

Employers need to consider the effect that significant employee absences would have on their workplace. Various types of absence need to be considered as it is possible that:

- a. several employees may contract a virus;
- b. employees may have family members who require care;
- c. there may be a fear factor, where employees consider absenting themselves for fear of contracting a virus.

Employees who have travelled to areas affected by COVID-19 and employees who have been in contact with individuals who have COVID-19 or indeed any virus of special concern should follow the Health Protection Surveillance Centre guidance for advice in the first instance and then notify the retailer before attending for work.

Check on employees' health by phone or email during their absence from work.

If an employee is absent due to a fear of contracting the virus an employer must consider the risks and consider whether the employee is a vulnerable employee. Where there is no increased risk for the employee, the employer can request them to attend work. An employee who continues to be absent from work in these circumstances may be subject to disciplinary action for unauthorised absence, in line with the retailer's policy.



At some point, based on public health advice, certain aspects of company policy and procedure may require adjustment in accordance with the situation as it evolves. Therefore, it is important to keep the policy under review and to communicate clearly any changes.

4.5 Performance monitoring

The organization should use performance indicators to review and evaluate the performance and effectiveness of the COVID-19 measures and their outcomes in order to identify successes and areas requiring correction or improvement. The data obtained can be used to identify patterns and to enable the organization to obtain information regarding the performance to the COVID-19 requirements.

Procedures for monitoring, measuring, analysing and evaluating the performance and the effectiveness of COVID-19 requirements should include:

- a. determining the methods for monitoring, measurement analysis and evaluation, including:
 - 1. specifying what is to be monitored and measured;
 - 2. identifying how, when and by whom the monitoring and measuring should be performed;
 - 3. setting performance metrics, including qualitative and quantitative measurements that are appropriate to the organization and ensure valid results;
 - 4. recording data and results to facilitate subsequent corrective action analysis;
- b. monitoring the extent to which the organization's COVID-19 requirements and objectives are met;
- c. measuring compliance with applicable Government and HSE COVID-19 requirements;
- d. monitoring nonconformity and other evidence of deficient COVID-19 performance.
- e. recording and monitoring training received, including;
- f. evaluation of training received against defined training needs and requirements;
 - the improvement of the development programme as needed.
 - Internal audit at planned intervals to assess the performance of the COVID-19 arrangements.

4.6 Cleaning

4.6.1 General

General tips for cleaning/disinfecting rooms that persons with suspected or confirmed COVID-19 were isolated in.

- Keep the door to the room closed for at least one hour before cleaning. Do not use the room until the room has been thoroughly cleaned and disinfected and all surfaces are dry.
- The person assigned to clean the area should avoid touching their face while they are cleaning and should wear household or disposable single use non-sterile nitrile gloves and a disposable plastic apron (if one is available).
- Open the window while you are cleaning.
- Clean the environment and the furniture using disposable cleaning cloths and a household detergent followed or combined with Chlorine based product such as sodium hypochlorite (often referred to as household bleach). Chlorine based products are available in different formats including wipes.
- If you are not familiar with chlorine based disinfectants then please refer to the HPSC Management of Infectious Diseases in Schools available at https://www.hpsc.ie/az/lifestages/schoolhealth/
- Pay special attention to frequently touched flat surfaces, the backs of chairs, couches, door handles and any surfaces or items that are visibly soiled with body fluids.





- Place all waste that has been in contact with the person, including used tissues, and masks if used, in a plastic rubbish bag and tie when full. Remove your apron and gloves and discard into the waste bag and clean your hands. Place the plastic bag into a second bin bag and tie it, then clean your hands.
- Store the bag in a safe place until the result of the test is available. If the person tests negative, place the waste in the normal domestic waste bin. In the event the person tests positive, Public Health will advise what to do next.
- Once the room has been cleaned and disinfected and all surfaces are dry, the room can be put back into use.
- There is no need to clean carpets (if present) unless there has been a spillage.

4.6.2 Cleaning of communal areas

If the person spent time in a communal area or they used the toilet or bathroom facilities, then these areas should be cleaned with household detergent followed by a disinfectant (as outlined above) as soon as is practicably possible, Pay special attention to frequently touched sites including door handles, backs of chairs, taps of washbasins, kettles, toilet handles, etc. Once cleaning and disinfection have been completed and all surfaces are completely dry, the area can be put back into use.

Current evidence suggests that novel coronavirus may remain viable for hours to days on surfaces made from a variety of materials. Cleaning of visibly dirty surfaces followed by disinfection is a best practice measure for prevention of COVID-19 and other viral respiratory illnesses in community settings.

Routinely clean all frequently touched surfaces in the workplace, such as workstations, countertops, and doorknobs. Use the cleaning agents that are usually used in these areas and follow the directions on the label. No additional disinfection beyond routine cleaning is recommended at this time.

4.6.3 Cleaning of contaminated area

For further detail on environment cleaning following a confirmed COVID-19 case within the workplace see Interim guidance for environmental cleaning in non-healthcare facilities exposed to SARS-CoV-2.

4.6.4 Waste disposal

All waste that has been in contact with the individual, including used tissues, and masks if used, should be put in a normal waste bag. Tie the bag securely when it is three quarters full and place in a second refuse bag and tie securely. Note the date and time on the bag with a permanent marker when the waste is placed in the bag. The waste bag should be kept for 72 hours, then thrown into the normal waste.

4.7 Seasonal Experiences

In line with government Publin Health advice, Seasonal Experiences should take place outdoors. Management must aim to follow the Government's Public Health advice throughout Seasonal Visitor Experience areas such as Santa Experiences, Christmas Markets, etc. The priority should be to make the experience a safe and COVID free space, but not to take away from the magic of the experience itself.

Businesses who hold Seasonal Experiences must adhere to Government Public Health advice and ensure all restrictive measures are in place. Permission to hold an in-person or 'live' experience is dependent on the COVID-19 restrictions in place within each region/county at that time. Businesses must stay up to date with Government Public Health advice and measures outlined in the Resilience and Recovery 2020-2021: Plan for Living with COVD-19.

A Seasonal Experience can be defined as a fluid, trail-like, adventure. Visitors attending a Seasonal Experience should not be permitted to congregate for social reasons or intermingle with other visitors outside of their





designated pod/bubble. Throughout the experience, there will be continual movement of visitors, using a oneway traffic approach and adhering to physical distancing at all times.

Seasonal experiences should take place outdoors, while Santa may be indoors. Greetings should be through a window or door or by VC link on a screen or other means where visitors remain outdoors.

Further details can be found at:

https://failtecdn.azureedge.net/failteireland/Guidelines-for-Re-opening-Visitor-Attractions.pdf

Exposure – CHECKLIST

The development or revision of a business continuity plan to consider COVID-19

The establishment of a response team to deal with the disruption to business due to COVID-19

Perform a business impact analysis and risk assessment

Ensure HR management has adequate tools and guidance in place. Items under HR management which need consideration include:

Competence and training requirements

Open door policy ensuring employees report any issues

Attendance and absence management

Development of a robust communications plan. Consider the following as part of that plan:

Appointing a COVID-19 co-ordinator and Lead Worker Representative;

Communicating with suppliers and customers; and

Communicating with employees.

Introduce appropriate cleaning measures/practices. Items/areas to be considered include:

Surfaces;

Linens, clothing and laundry items;

Cleaning of a contaminated area; and,

Waste disposal.

Develop performance indicators and evaluate the effectiveness of all COVID-19 measures implemented





5. Recovery – Recovery of processes and business functions after detection



5.1 General

The purpose of recovery is to re-establish business activities to support normal working following a disruption. Actions should be considered to recover a facility in the event of a COVID-19 related incident where either the retailer or the HSE directed temporary closure. The retailer should have documented procedures to restore and return business operations from the temporary measures adopted during a Covid-19 related incident. These should address relevant audit and corporate governance requirements.

Returning a premise back to operation can be achieved by:

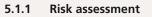
- cleaning all surfaces that the infected person has come into contact with including;
 - all surfaces and objects which are visibly contaminated with body fluids
 - all potentially contaminated high-contact areas such as toilets, door handles, telephones, counters, workstations, mechanical handling equipment;
 NOTE: For guidance on cleaning before recovering operations see HSE Health Surveillance Protection Center COVID-19 Guidance for Business and Retail Sector.
- migrating operations from temporary locations back to the restored primary business location;
- continuing to defend against the spread of Covid-19 in accordance with Clause 3 (Defence).

How best to return to business as usual will depend on the severity of the Covid-19 outbreak and estimates of how long it could take to establish the necessary facilities.

The documented procedures should provide for a detailed assessment of the situation and its impact, the determination of tasks and steps for recovery. A checklist for facility and operations recovery can be found at the end of this section.

The retailers documented procedures for recovery should include provision for the resumption of all activities and not just those identified as prioritized activities. The recovery process also recognizes that activities with a lower priority be resumed at some point in time and should have resources allocated.





Where a retailer has closed due to a COVID-19, the employer is required to review and update their occupational health and safety risk assessments and safety statement in order to take account of any work changes which may arise following implementation of control measures to control infection spread.

NOTE: See Annex B for more general information on risk assessment.

5.2 Awareness

The organization should ensure that all persons working under its control (e.g. staff, contractors, suppliers) are aware of the retailer's business recovery policy and business recovery objectives.

The retailer should ensure that all persons under its control understand their role with regard to recovery.

5.2.1 Analysis of business impact

An analysis of business impact enables the retailer to set priorities for resuming activities that have been disrupted. A retailer should identify and classify as "prioritized" any activities where failure to resume them quickly could result in an adverse impact. Activities other than those needing to be recovered quickly can be prioritized. For example, an activity that cannot be resumed for six months but could take a minimum of eight months to resume should be prioritized.

The analysis enables the organization to identify the resources that could be required for recovery.

5.3 Selection of recovery strategies and solutions

Business continuity solutions for resuming or recovering a prioritized activity can be expensive. Where the organization estimates this to be the case, it may select alternative solutions that are acceptable to meet its business recovery objectives or, treat affected products and services as exclusions from the scope of their business recovery objective. All decisions should be guided by the latest public health advice and the Return to Work Safely Protocol for Employers and Workers

5.3.1 Resource requirements

The organization should determine the resource requirements to implement selected solutions.

5.3.2 Safety & welfare during recovery

Special attention should be paid to any groups with physical and learning disabilities or other specific needs (e.g. pregnancy, temporary disability due to injury). Planning in advance to meet these requirements can reduce risk and reassure those affected. The long-term impacts of incidents should not be underestimated. The organization should develop appropriate solutions, including consideration of relevant social and cultural issues, to promote employee safety and wellbeing throughout the duration of the recovery of operations.

5.3.3 Documenting recovery of activities

Retailers should document all decisions taken to recover an activity. The retailer should regularly review the latest updates on COVID-19 from the HSE, HSA, and Gov.ie. At the time a decision is taken to recover an activity, the retailer should note the date of the latest update on COVID-19 from the Department of Health.





Recovery – CHECKLIST

restore potentially contaminated facilities;

secure emergency procurement and funding;

make claims against existing insurance policies;

obtain additional people to support the recovery effort;

select options for restoring and returning to business as usual;

communicate with relevant interested parties at appropriate frequencies;

normalize operations at the restored facilities;

conduct a post-recovery review;

conduct due diligence on audit and corporate governance requirements.





6. Training and Consultancy Support



The LEO Business Continuity Voucher is now available through Local Enterprise Offices and is open to sole traders and companies across every business sector that employ up to 50 people (client companies of Enterprise Ireland, IDA Ireland and Údarás na Gaeltachta should contact their agency to access other suitable supports). The voucher is worth up to €2,500 in third party consultancy costs (at no cost to the company) and can be used by companies and sole traders to help implement remote working and physical distancing guidelines. For more details, please visit www.LocalEnterprise.ie/Response



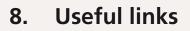


7. Advice to Employers and Employees



The National Standards Authority of Ireland (NSAI) are providing advice to employers and employees through the COVID-19 Business Support Unit at <u>Covid-19-Support@nsai.ie</u> or 01 8073800 (Monday to Friday, 09.00 to 17.00).







NSAI COVID-19 Workplace Protection and Improvement Guide	https://www.nsai.ie/covid-19/
NSAI Guidance on Manufacturing and Importing PPE and Medical Devices	https://www.nsai.ie/covid-19/
Work Safely Protocol	https://enterprise.gov.ie/en/Publications/Publication-files/Work- Safely-Protocol.pdf
Work Safely Protocol Templates and Checklists	https://www.hsa.ie/eng/topics/covid-19/return_to_work_ safely_templates_and_checklists/return_to_work_safely_ templates_and_checklists.html
Health Service Executive	www.hse.ie
Health & Safety Authority	www.hsa.ie
IDA Ireland	www.idaireland.com
Enterprise Ireland	www.enterprise-ireland.com
COVID-19 Information & Guidance	http://gov.ie/covid19
Gov.ie – Latest Information	https://www.gov.ie/en/campaigns/c36c85-covid-19- coronavirus/
COVID-19 Artwork	https://www.gov.ie/en/collection/02cd5c-covid-19-information- resources/ https://www.gov.ie/en/collection/ee0781-covid-19-posters-for- public-use/
Face Covering Information	https://www.gov.ie/en/publication/aac74c-guidance-on-safe- use-of-face-coverings/





Fáilte Ireland – Visitor Attractions	https://failtecdn.azureedge.net/failteireland/Guidelines-for-Re- opening-Visitor-Attractions.pdf
Incident Management – Introducing After Action Review AAR	https://www.hse.ie/eng/about/qavd/incident-management/ introducing-after-action-review-aar-within-services%202019. docx
Health Protection Surveillance Centre	www.hpsc.ie
European Centre for Disease Prevention and Control	www.ecdc.europa.eu
Best practice recommendations for conducting after-action reviews to enhance public health preparedness	https://www.ecdc.europa.eu/sites/portal/files/documents/ public-health-preparedness-best-practice-recommendations. pdf
Safe use of personal protective equipment in the treatment of infectious diseases of high consequence	https://www.ecdc.europa.eu/sites/default/files/media/en/ publications/Publications/safe-use-of-ppe.pdf
Interim guidance for environmental cleaning in non-healthcare facilities exposed to SARS-CoV-2	https://www.ecdc.europa.eu/sites/default/files/documents/ coronavirus-SARS-CoV-2-guidance-environmental-cleaning- non-healthcare-facilities.pdf
National Disability Authority – Access Handbook Template	http://nda.ie/nda-files/Access-Handbook-Template1.pdf
Food Safety Authority of Ireland FAQ's	https://www.fsai.ie/faq/coronavirus.html
DBEI COVID-19 Business Supports	https://dbei.gov.ie/en/Publications/Supports-for-businesses- COVID-19.html
Physical Distancing Graphics	https://www.gov.ie/en/publication/472f64-covid-19- coronavirus-guidance-and-advice/#physical-distancing-graphics
Guide on Business Continuity Planning for 2019 novel coronavirus	www.enterprisesg.gov.sg/2019-ncov





Annex A: Visitor/Contractor COVID-19 Questionnaire

Visitor/Contractor Covid-19 Questionnaire						
Name:						
Company:						
Mobile No.:						
Visiting:						
Date:						

To ensure the Safety & Health of all people interacting with (insert Company Name), visitors and contractors shoul complete this declaration form prior to entering our sites. If you indicate to us you have symptoms of COVID-19 OR you have travelled to a non green list country in the last 14 days with exception to Northern Ireland you will be required to either restrict your movements or self-isolate. Where this is the case, you are prohibited from entering the site and advised to seek professional medical help/assistance





Annex B: Risk Assessment

What is a risk assessment?

Risk assessment is the process of identifying and assessing the risks to your business and prioritising your resources to reduce or eliminate the most significant risks.

How to complete a COVID-19 business continuity risk assessment?

To complete a business continuity risk assessment, we need to establish the key characteristics of the business and consider how COVID-19 impacts upon these. This can be achieved via a series of considerations and questions including:

Staff resources: Are staff required to be on-site and have direct face-to-face interaction with each other, customers, suppliers, hauliers etc.? What am I doing to protect them? Do staff need to handle cash/documentation from customers? Do I have back up staff?

Availability: Who are my key staff? Do they all work together simultaneously? Do they all need to be on-site? Could I stagger shifts? Can they work off-site?

Inputs: Is my supply chain secure? How much raw material/stock do I have? Are my routes to market secure? Have my customers' needs and expectations changed? Is our product format still acceptable?

Recovery: What do I need to do in the event of someone on site identifying as sick? Do I have contact details of all staff/contacts? Can I close parts of my business and allow others to still function?

When considering such questions, we need to establish what the priorities are to maintain our business. This can be achieved via risk assessment.

Risk assessment models

There are many models for risk assessment. The model below considers the Likelihood/Relevance and the Severity of the impact of the issue on the business. Those issues with the highest score are the most significant risks and justify the most significant attention.

		Very Unlikely	Unlikely	Possible	Likely	Very Likely
		1	2	3	4	5
	Negligible 1	1	2	3	4	5
	Minor 2	2	4	6	8	10
	Moderate 3	3	6	9	12	15
	Major 4	4	8	12	16	20
Severity	Extreme 5	5	10	15	20	25



Controls – Risk Mitigation

Controls should be implemented for the issues with the highest score (risk) and we should revisit the risk assessment to ascertain if the risk has been reduced, i.e. a reduction in the number (risk) associated with the specific issue. Controls could take the form of provision of sanitiser and PPE; Social distancing; Electronic shift handovers; Installation of barriers at interfaces; Implementation if different shift patterns; Staff working different shift patterns

Documentation – Risk Register

Risk assessment can be documented in many different formats. The table below illustrates an example of one such format.

Risk	L	S	Score	Control	L	S	Score	Responsibility	Monitoring
Closure due to	ak	5	25	Communicate risks to all staff;	3	5	15	All Staff; Facilities	General Manager;
outbreak amongst staff				Advise staff of need to stay at home if showing symptoms or in contact with those with symptoms;					Shift Supervisors
				Social distancing encouraged;					
				Sanitiser and PPE (gloves/masks/safety glasses) provided;					
				Staggered Canteen breaks;					
			Segregation of shifts by 15 mins;						
					Sanitisation of shared equipment/ areas.				
L = Likelih	ood								
S = Severi	ty								





Annex C: Tracked Changes

Revision 18 – 23rd October 2020

- Removed references to face shields/visors
- Added information to section 3.7 in relation to click/call and collect
- Added Annex C, Tracked Changes

Revision 19 – 16th December 2020

- Updated introduction to reference new Work Safely Protocol
- 3.3 added reference to Covid-19 Tracker App
- 3.4 added note in relation to face coverings in public
- 3.4.2 updated topics to be covered during an induction
- 3.4.3.2 updated section
- 3.4.3.4 updated advice on where a 2-meter separation cannot be ensured
- 3.4.3.4 updated guideance on working from home
- 3.5.1 updated section
- 3.14 updated section
- 4.3.3 added note in relation to travel
- 4.6.4 updated advice on bagging waste
- 4.7 added section
- 8.0 updated links

Revision 20 – 8th January 2021

• 3.7.2 added reference to the temporary suspension of click/call and collect services for non-essential retail



Head Office

1 Swift Square Northwood, Santry Dublin 9, Ireland D09 A0E4 **T** +353 1 807 3800 **F** +353 1 807 3838 **E** info@nsai.ie

NSAI.ie